

Made from 100% FSC-certified hardwood, the Plane II bench has a soft, rounded corner design with a single legged frame.

The Plane II series can all be combined with one another to create a modern, clean, and robust outdoor seating area to complement your project.



Product details

Product code

Product name Plane II

Bench surface FSC 100% hardwood,

untreated

VEC215

Frame Steel, Hot-dip galvanised to

BS EN ISO 1461:2009 and

two-layer powder coated to

a RAL colour

Additional finishes

Bench surface Preserved Dutch douglas

wood



Single seat with backrest VEC215a

Duo comfort VEC215b

Double seat with backrest VEC215c

Double seat VEC215d


Single seat VEC215e







Single seat with backrest




Product details	
Product series	Plane II
Product code	VEC215a
Length	2600mm
Width	590mm
Height	850mm

Duo comfort



Product details Product series | Plane II Product code | VEC215b Length | 5320mm Width | 590mm Height | 850mm


Double seat with backrest



Product details		
Product series	Plane II	
Product code	VEC215c	
Length	2600mm	
Width	1090mm	
Height	851mm	




Double seat



Product details		
Product series	Plane II	
Product code	VEC215d	
Length	2600mm	
Width	890mm	
Height	460mm	

Single seat



Product details		
Product series	Plane II	
Product code	VEC215e	
Length	2600mm	
Width	490mm	
Height	460mm	